

# **SAW Components**

Data Sheet B3643





SAW Components	B3643
Low-Loss Filter	371,0 MHz

**Data Sheet** 

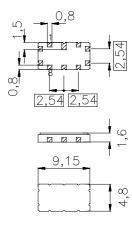
## Ceramic package QCC10B

#### **Features**

- IF low-loss filter for wireless LAN systems
- Channel selection according to IEEE 802.11
- Temperature stable
- Ceramic SMD package

#### **Terminals**

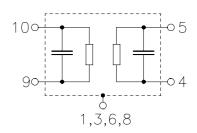
Gold plated



Dimensions in mm, approx. weight 0,23

## Pin configuration

10	Input
5	Output
9	Input ground
4	Output ground
2, 7	Ground
1, 3, 6, 8	Case ground



Туре	Ordering code	Marking and Package according to	Packing according to		
B3643	B39371-B3643-Z710	C61157-A7-A49	F61074-V8035-Z000		

Electrostatic Sensitive Device (ESD)

## **Maximum ratings**

Operable temperature range	$T_{\Delta}$	-25 / +70	°C	
Storage temperature range	$T_{\rm stg}$	-40 / +85	°C	
DC voltage	$V_{\rm DC}$	0	V	
Source power	$P_{s}$	10	dBm	source impedance 50 Ω



**SAW Components** B3643

**Low-Loss Filter** 371,0 MHz

**Data Sheet** 

#### **Characteristics**

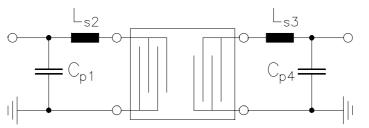
Operating temperature range:

 $T_{\rm A} = -20 ... +60 \,^{\circ}{\rm C}$   $Z_{\rm S} = 50 \, \Omega$  and matching network  $Z_{\rm L} = 50 \, \Omega$  and matching network Terminating source impedance: Terminating load impedance:

		min.	typ.	max.	
Nominal frequency	$f_{N}$	_	371,0	_	MHz
Insertion attenuation at $f_{\rm N}$		_	10	11,5	dB
Pass bandwidth					
$\alpha_{rel}$ < 1 dB	$B_{1dB}$	1,3	1,6	_	MHz
$\alpha_{\rm rel} < 3 \; {\rm dB}$	$B_{3dB}$	_	2,0	2,5	MHz
Amplitude ripple (p-p)	$\Delta \alpha$				
$f_{N}$ - 0,5 MHz $f_{N}$ + 0,5 MHz		_	0,3	1,0	dB
Amplitude slope in passband		_	0,0	±0,5	dB
Group delay ripple (p-p)	$\Delta  au$				
$f_{\rm N}$ - 0,65 MHz $f_{\rm N}$ + 0,65 MHz		_	80	120	ns
$f_{\rm N}$ - 1,00 MHz $f_{\rm N}$ + 1,00 MHz		_	90	_	ns
Relative attenuation (relative to $\alpha_N$ )	$\alpha_{rel}$				
f <sub>N</sub> - 50 MHz f <sub>N</sub> - 15 MHz		45	60	_	dB
f <sub>N</sub> - 15 MHz f <sub>N</sub> - 5 MHz		40	55	_	dB
$f_{N}$ + 5 MHz $f_{N}$ + 25 MHz		40	45	_	dB
$f_{\rm N}$ + 25 MHz $f_{\rm N}$ + 50 MHz		45	50	_	dB
Temperature coefficient of frequency 1)	TC <sub>f</sub>	<u> </u>	-0,036	_	ppm/K <sup>2</sup>
Turnover temperature 7		_	16	_	°C

<sup>&</sup>lt;sup>1)</sup> Temperature dependance of  $f_C$ :  $f_C(T_A) = f_C(T_0)(1 + TC_f(T_A - T_0)^2)$ 

## Matching network (Element values depend upon PCB layout)



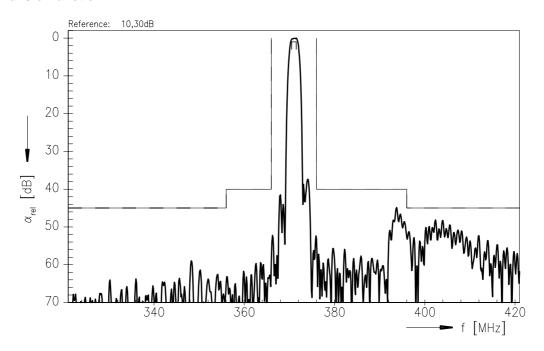
 $C_{p1} = 15 \text{ pF}$   $L_{s2} = 27 \text{ nH}$   $L_{s3} = 22 \text{ nH}$   $C_{p4} = 15 \text{ pF}$ 



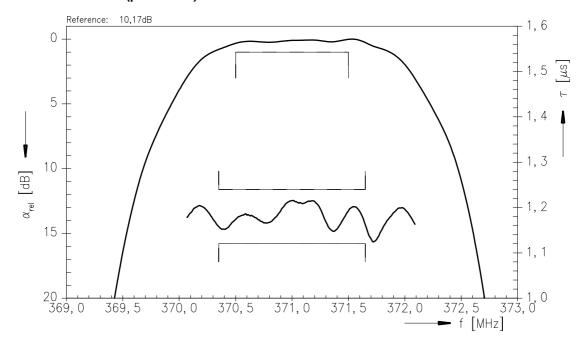
SAW Components B3643
Low-Loss Filter 371,0 MHz

**Data Sheet** 

#### **Transfer function**



## Transfer function (pass band)





SAW Components B3643
Low-Loss Filter 371,0 MHz

**Data Sheet** 

## Published by EPCOS AG Surface Acoustic Wave Components Division, SAW MC IS P.O. Box 80 17 09, D-81617 München

© EPCOS AG 1999. All Rights Reserved.

As far as patents or other rights of third parties are concerned, liability is only assumed for components per se, not for applications, processes and circuits implemented within components or assemblies.

The information describes the type of component and shall not be considered as assured characteristics.

Terms of delivery and rights to change design reserved.

For questions on technology, prices and delivery please contact the sales offices of EPCOS AG or the international representatives.

Due to technical requirements components may contain dangerous substances. For information on the type in question please also contact one of our sales offices.